AN ADAPTIVE HOMOTOPY APPROACH FOR NON-SELFADJOINT EIGENVALUE PROBLEMS

C. CARSTENSEN[†]*, J. GEDICKE[†]‡, V. MEHRMANN[†], AND A. MIEDLAR[†]‡

ABSTRACT. This paper presents adaptive algorithms for eigenvalue problems associated with non-selfadjoint partial differential operators. The basis for the developed algorithms is a homotopy method which departs from a well-understood selfadjoint problem. Apart from the adaptive grid refinement, the progress of the homotopy as well as the solution of the iterative method are adapted to balance the contributions of the different error sources. The first algorithm balances the homotopy, discretization and approximation errors with respect to a fixed stepsize τ in the homotopy. The second algorithm combines the adaptive stepsize control for the homotopy with an adaptation in space that ensures an error below a fixed tolerance ε . The outcome of the analysis leads to the third algorithm which allows the complete adaptivity in space, homotopy stepsize as well as the iterative algebraic eigenvalue solver. All three algorithms are compared in numerical examples.

1. Introduction

Non-selfadjoint eigenvalue problems associated with partial differential operators arise in a large number of applications, such as acoustic field computations [3], structural analysis of buildings or vehicles [23], electric and magnetic field computation [9]. Today, in almost all applications the space is discretized first (typically with a very fine grid) which leads to a large scale linear or nonlinear matrix eigenvalue problem. To solve these algebraic eigenvalue problems, classical eigenvalue methods [7, 20, 32, 42] are used.

A priori error estimates for eigenvalues and eigenvectors of elliptic operators and compact operators were developed, e.g., in [5, 6, 13, 27, 31, 43, 47, 50]. All these approaches, although optimal, contain

 $^{2010\} Mathematics\ Subject\ Classification.$ $65F15,\ 65N15,\ 65N25,\ 65N50,\ 65M60,\ 65H20.$

[†] Supported by the DFG Research Center MATHEON "Mathematics for Key Technologies" in Berlin.

 $^{^{\}ddagger}$ Supported by the DFG graduate school BMS "Berlin Mathematical School" in Berlin.

^{*} World Class University (WCU) program through the National Research Foundation of Korea (NRF) funded by the Ministry of Education, Science and Technology R31-2008-000-10049-0.

Published in Numer. Math. (2011) 119:557–583. The final publication is available at Springer via $\frac{\text{http:}}{\text{dx.doi.org}}$ 10.1007/s00211-011-0388-x.

mesh size restrictions, which cannot be verified or quantified, neither a priori nor a posteriori. Verifiable a priori error estimates for symmetric eigenvalue problems were presented in [4, 28, 29].

In order to avoid unnecessarily fine grids, there have been tremendous research activities to design adaptive eigenvalue methods that adapt the grid to the behavior of the eigenfunctions in recent years. In particular, for selfadjoint elliptic problems the progress in the analysis and computational methods has been substantial. A first approach on a posteriori error analysis for symmetric second order elliptic eigenvalue problems can be found in [49]. A combination of a posteriori and a priori analysis was used in [30] to prove reliable and efficient a posteriori estimates for H^2 regular problems. For non-smooth solutions a posteriori error estimators were given in [15, 38, 41]. Recent results include [12, 17, 19, 21, 45].

A first a posteriori error analysis for non-selfadjoint elliptic eigenvalue problems was presented in [25]. The difficulty with non-selfadjoint PDE eigenvalue problems is multifold, eigenvalues may be complex, or may have different algebraic and geometric multiplicity. The latter property is a particular difficulty for the discretization methods because in the finite dimensional approximation this property may be destroyed. The computed eigenvalues and eigenfunctions may have large errors due to the ill-conditioning of the problem although the approximation error is small. Even when the discretization retains the multiplicities of the eigenvalues, the algebraic eigensolvers have difficulties with the ill-conditioning of multiple eigenvalues. At this stage the adaptive solution of general non-selfadjoint eigenvalue problems remains a real challenge.

This paper studies the restricted class of convection-diffusion eigenvalue problems, where for the pure diffusion problem the discussed adaptive methods work nicely. To design an adaptive algorithm for the convection-diffusion problem a homotopy method is used. Homotopy methods are well established for nonsymmetric matrix eigenvalue problems [33, 34, 35, 37]. Here, the homotopy approach is used not only on the matrix level but on the level of the differential operator as well. The combination of the adaptive homotopy with mesh adaptivity and iterative matrix eigenvalue solvers involves three different types of errors. These are the discretization error η that arises when the infinite dimensional variational problems is considered in a finite dimensional subspace [18, 25], the homotopy error ν that arises because the diffusion problem is slowly transferred to the convection-diffusion problem [10] and the approximation error μ that arises from the iterative matrix eigensolver in finite precision arithmetic [7, 24, 42, 46]. Since the goal is to design methods that are both accurate and efficient, this paper presents algorithms that are able to provide adaptivity in all three directions by a suitable balancing of all three errors.

As model problem consider the following convection-diffusion eigenvalue problem: Determine a non-trivial eigenpair $(\lambda, u) \in \mathbb{C} \times H_0^1(\Omega; \mathbb{C}) \cap H_{loc}^2(\Omega; \mathbb{C})$ with $\|u\|_{L^2(\Omega; \mathbb{C})} = 1$ such that

$$(1.1) -\Delta u + \beta \cdot \nabla u = \lambda u \text{ in } \Omega \text{and} u = 0 \text{ on } \partial \Omega$$

for some bounded Lipschitz domain $\Omega \subseteq \mathbb{R}^2$ and a constant coefficient vector $\beta \in \mathbb{R}^2$.

Its weak formulation reads: For two complex Hilbert spaces $V := H_0^1(\Omega; \mathbb{C})$ with norm $\|\cdot\| := |\cdot|_{H^1(\Omega; \mathbb{C})}$ and $H := L^2(\Omega; \mathbb{C})$ with norm $\|\cdot\|_{L^2(\Omega; \mathbb{C})}$ determine a non-trivial eigenpair $(\lambda, u) \in \mathbb{C} \times V$ with b(u, u) = 1 such that

(1.2)
$$a(u,v) + c(u,v) = \lambda b(u,v) \quad \text{for all} \quad v \in V,$$

where $\overline{(.)}$ denotes complex conjugation and, for all $u, v \in V$,

$$a(u,v) := \int_{\Omega} \nabla u \nabla \overline{v} \, dx, \quad c(u,v) := \int_{\Omega} \overline{v} (\beta \cdot \nabla u) \, dx, \quad b(u,v) := \int_{\Omega} u \overline{v} \, dx.$$

Since the constant $\beta \in \mathbb{R}^2$ is divergence free, the Gauss divergence theorem shows that

$$\int_{\Omega} (\beta \cdot \nabla v) \overline{v} \ dx = -\int_{\Omega} v(\beta \cdot \nabla \overline{v}) \ dx \quad \text{for all} \quad v \in V.$$

Hence, $\operatorname{Re}(a(v,v)+c(v,v))=\operatorname{Re}(a(v,v))=\|v\|^2$. This implies that the bilinear form $a(\cdot,\cdot)+c(\cdot,\cdot)$ is elliptic, with ellipticity constant 1 (independent of β) and continuous in V with a bound that depends on $|\beta|$. The bilinear form $b(\cdot,\cdot)$ is continuous, symmetric and positive definite, and hence induces a norm $\|\cdot\|:=b(\cdot,\cdot)^{1/2}$ on H. For this model problem $\|\cdot\|=a(\cdot,\cdot)^{1/2}$ and $\|\cdot\|=\|\cdot\|_{L^2(\Omega;\mathbb{C})}$.

For the analysis it is necessary to consider also the dual eigenvalue problem: Determine a non-trivial dual eigenpair $(\lambda^*, u^*) \in \mathbb{C} \times V$ with $b(u^*, u^*) = 1$ and

(1.3)
$$a(w, u^*) + c(w, u^*) = \overline{\lambda^*}b(w, u^*)$$
 for all $w \in V$.

Note that the primal and dual eigenvalues are connected via $\lambda = \overline{\lambda}^*$.

For a finite dimensional subspace $V_{\ell} \subseteq V$ the discretized primal and dual problems read: Determine non-trivial primal and dual eigenpairs $(\lambda_{\ell}, u_{\ell}) \in \mathbb{C} \times V_{\ell}$ and $(\lambda_{\ell}^{\star}, u_{\ell}^{\star}) \in \mathbb{C} \times V_{\ell}$ such that

$$(1.4) a(u_{\ell}, v_{\ell}) + c(u_{\ell}, v_{\ell}) = \lambda_{\ell} b(u_{\ell}, v_{\ell}) for all v_{\ell} \in V_{\ell},$$

$$(1.5) \quad a(w_{\ell}, u_{\ell}^{\star}) + c(w_{\ell}, u_{\ell}^{\star}) = \overline{\lambda_{\ell}^{\star}} b(w_{\ell}, u_{\ell}^{\star}) \quad for \ all \quad w_{\ell} \in V_{\ell}.$$

In view of the difficulties for non-selfadjoint problems discussed before, suppose for the remaining part of this paper that the eigenvalue of interest λ is simple and well-separated from the rest of the spectrum.

To distinguish continuous, discrete and approximated eigenvalues, some further notation is introduced. In the following $\lambda(t)$ will denote

the continuous eigenvalue of interest at homotopy step t, $\lambda_{\ell}(t)$ the corresponding eigenvalue of the discrete problem, while $\tilde{\lambda}_{\ell}(t)$ denotes its approximation computed by an iterative eigenvalue solver in finite precision arithmetic. The corresponding eigenfunctions are denoted in a similar fashion, i.e., u(t), $u_{\ell}(t)$, $\tilde{u}_{\ell}(t)$. In order to distinguish the eigenfunction $u_{\ell}(t)$ from the corresponding coefficient vector with respect to a given finite element basis, for this eigenvector $\mathbf{u}_{\ell}(t)$ bold letters will be used. For all these eigenvalues and eigenfunctions or eigenvectors * denotes the solution of the corresponding dual problem, i.e., for the algebraic eigenvalue problem $\mathbf{u}_{\ell}^{\star}(t)$ denotes the corresponding left eigenvector.

The notation $x \lesssim y$ abbreviates the inequality $x \leq Cy$ with a constant C independent of the mesh size.

This paper is organized as follows: Section 2 reviews the adaptive finite element method (AFEM) and Section 3 discusses the homotopy method. The homotopy error is presented in Section 4. In Section 5 a complete a posteriori error estimator for all three different error sources is presented. In Section 6 several different adaptive homotopy algorithms are developed. Numerical examples compare the performance of the different algorithms in Section 7.

2. Adaptive finite element methods

In this section we review the basic concept of the adaptive finite element method (AFEM). Starting from an initial coarse triangulation \mathcal{T}_0 , the AFEM generates a sequence of nested triangulations $\mathcal{T}_0, \mathcal{T}_1, \dots \mathcal{T}_{\ell}$ with corresponding nested spaces

$$V_0 \subseteq V_1 \subseteq \ldots \subseteq V_\ell \subset V$$
.

A typical AFEM loop consists of the four steps

$$\texttt{Solve} \longrightarrow \texttt{Estimate} \longrightarrow \texttt{Mark} \longrightarrow \texttt{Refine}.$$

Solve. The primal and dual generalized algebraic eigenvalue problems

(2.1)
$$(A_{\ell} + C_{\ell})\mathbf{u}_{\ell} = \lambda_{\ell}B_{\ell}\mathbf{u}_{\ell}$$
 and $\mathbf{u}_{\ell}^{\star}(A_{\ell} + C_{\ell}) = \lambda_{\ell}^{\star}\mathbf{u}_{\ell}^{\star}B_{\ell}$

are solved with an algebraic eigensolver. Here the coefficient matrices are the symmetric positive definite stiffness matrix A_{ℓ} , the nonsymmetric convection matrix C_{ℓ} and the symmetric positive definite mass matrix B_{ℓ} . The right and left eigenvectors $\mathbf{u}_{\ell} = [\mathbf{u}_{\ell,k}]$ and $\mathbf{u}_{\ell}^{\star} = [\mathbf{u}_{\ell,k}^{\star}]$ represent the eigenfunctions

$$u_{\ell} = \sum_{k=1}^{\dim(V_{\ell})} \mathbf{u}_{\ell,k} \varphi_k \quad \text{and} \quad u_{\ell}^{\star} = \sum_{k=1}^{\dim(V_{\ell})} \mathbf{u}_{\ell,k}^{\star} \varphi_k$$

with respect to the basis $(\varphi_1, \ldots, \varphi_{\dim(V_\ell)})$ of V_ℓ .

Estimate. The eigenvalue error is estimated a posteriori with a standard residual type error estimator using the residuals for both, the primal and dual, eigenfunctions. The proof of *reliability*, i.e., that the estimator is an upper bound of the eigenvalue error, can be found in [18, 25], where it is shown, that

(2.2)
$$|\lambda - \lambda_{\ell}| \lesssim \sum_{T \in \mathcal{T}_{\ell}} (\eta_{\ell}^{2}(T) + \eta_{\ell}^{\star 2}(T)).$$

Here the primal η_{ℓ} and dual η_{ℓ}^* refinement indicators for a triangle $T \in \mathcal{T}_{\ell}$ are defined as

$$\eta_{\ell}^{2}(T) := h_{T}^{2} \|\beta \cdot \nabla u_{\ell} - \lambda_{\ell} u_{\ell}\|_{L^{2}(T)}^{2} + \sum_{E \in \mathcal{E}_{\ell}(T)} h_{E} \|[\nabla u_{\ell}] \cdot n_{E}\|_{L^{2}(E)}^{2},
\eta_{\ell}^{\star 2}(T) := h_{T}^{2} \|-\beta \cdot \nabla \overline{u_{\ell}^{\star}} - \overline{\lambda_{\ell}^{\star} u_{\ell}^{\star}}\|_{L^{2}(T)}^{2} + \sum_{E \in \mathcal{E}_{\ell}(T)} h_{E} \|[\nabla \overline{u_{\ell}^{\star}}] \cdot n_{E}\|_{L^{2}(E)}^{2},$$

where $\mathcal{E}_{\ell}(T)$ denotes the set of all edges for an element $T \in \mathcal{T}_{\ell}$, h_E is the length of the edge E, h_T is the diameter of the triangle T, n_E denotes an unit normal for the edge E, and $[\cdot]$ denotes the jump across some edge E defined as $[\cdot] := \cdot|_{T_+} - \cdot|_{T_-}$ for two neighboring triangles $T_{\pm} \in \mathcal{T}_{\ell}$ with $E = T_+ \cap T_-$.

Note that the constant in the a posteriori error estimate (2.2) depends on the eigenvalue condition number $1/b(u, u^*)$ [18].

Mark. Based on the refinement indicators, the set of elements $\mathcal{M}_{\ell} \subseteq \mathcal{T}_{\ell}$ that are refined is specified in the algorithm Mark. Let \mathcal{M}_{ℓ} be the set of minimal cardinality for which the bulk criterion [14],

$$\theta \sum_{T \in \mathcal{T}_{\ell}} \left(\eta_{\ell}^{2}(T) + \eta_{\ell}^{\star 2}(T) \right) \leq \sum_{T \in \mathcal{M}_{\ell}} \left(\eta_{\ell}^{2}(T) + \eta_{\ell}^{\star 2}(T) \right)$$

is satisfied for a given bulk parameter $0 < \theta \le 1$. This minimal set \mathcal{M}_{ℓ} may be computed by a greedy algorithm. Sorting all the values $(\eta_{\ell}^2(T) + \eta_{\ell}^{\star 2}(T))_{T \in \mathcal{T}_{\ell}}$ in ascending order allows to add elements with largest values successively to the set \mathcal{M}_{ℓ} until the bulk criterion is fulfilled.

Refine. Given a triangulation \mathcal{T}_{ℓ} on the level ℓ , let \mathcal{E}_{ℓ} denote its set of edges and let E(T) denote the reference edge for a given triangle T. Note that the reference edge E(T) will be the same edge of T in all triangulations \mathcal{T}_{ℓ} which include T. However, once T in \mathcal{T}_{ℓ} is refined, the reference edges will be specified for the different sub-triangles as indicated in Figure 1. To preserve the quality of the mesh, a closure algorithm computes the smallest subset $\widehat{\mathcal{M}}_{\ell}$ of \mathcal{E}_{ℓ} which includes all edges of elements in \mathcal{M}_{ℓ} and reference edges E(T) such that

$$\left\{ E(T) : T \in \mathcal{T}_{\ell} \text{ with } \mathcal{E}_{\ell}(T) \cap \widehat{\mathcal{M}}_{\ell} \neq \emptyset \right\} \subseteq \widehat{\mathcal{M}}_{\ell}.$$

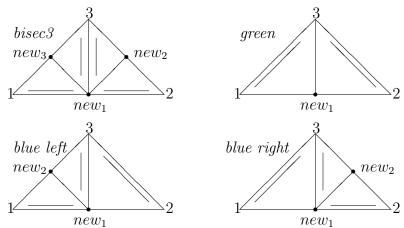


FIGURE 1. Bisec3, green and blue refinement. The new reference edge is marked through a second line in parallel opposite the new vertices new_1 , new_2 or new_3 .

In other words, once an edge E of an element T is marked for refinement, the reference edge E(T) of T is marked as well. The mesh-refinement method Refine then consists of the following five different refinements. Elements with no marked edge are not refined, elements with one marked edge are refined green, elements with two marked edges are refined blue, and elements with three marked edges are refined bisec3 as depicted in Figure 1.

For further details on adaptive finite element methods for several problems see [1, 8, 11, 49].

3. Homotopy methods

In this section we will discuss homotopy methods and extend them from the matrix eigenvalue problem to the operator problem. Homotopy methods in the context of nonsymmetric matrix eigenvalue problems are discussed in [33, 34, 35, 37]. In [36] an extension to the eigenvalue problem for selfadjoint partial differential operators is presented.

From the eigenvalues and eigenvectors of some known matrix A_0 , the eigenvalues and eigenvectors of

$$\mathcal{H}(t) = (1 - f(t))A_0 + f(t)A_1$$
 for $0 \le t \le 1$,

for a given function $f:[0,1] \to [0,1]$ with f(0)=0, f(1)=1, can be computed by following their paths from 0 to 1. In the following we will only discuss the case f(t)=t, but in practice, the function f should grow faster towards t=1 to improve the convergence of the homotopy method.

The homotopy concept can be easily extended to the convectiondiffusion operator eigenvalue problem. Starting from the spectrum of some known operator, e.g., from $\mathcal{L}_0 u := -\Delta u$, one may use a continuation method to obtain the eigenpairs for the convection-diffusion operator $\mathcal{L}_1 u := -\Delta u + \beta \cdot \nabla u$.

Throughout the paper the following homotopy equation is considered for the model problem (1.1)

(3.1)
$$\mathcal{H}(t) = (1-t)\mathcal{L}_0 + t\mathcal{L}_1 \quad \text{for} \quad 0 \le t \le 1.$$

Since for t = 0 we have

$$\mathcal{H}(0) = \mathcal{L}_0$$

the eigenpairs of $\mathcal{H}(0)$ are the eigenpairs for the Laplace eigenvalue problem. The continuation method uses a 'time'-stepping procedure with nodes $t_0 = 0 < t_1 < \ldots < t_N = 1$ to compute the eigenvalues and eigenvectors of

$$-\Delta u + t_i \beta \cdot \nabla u = \lambda u \quad \text{in} \quad \Omega.$$

When the homotopy reaches its final value 1, the eigenpairs of $\mathcal{H}(1) = \mathcal{L}_1$, are the eigenpairs of the desired problem,

$$-\Delta u + \beta \cdot \nabla u = \lambda u$$
 in Ω .

For each step t_i the corresponding weak finite dimensional primal and dual problems

$$a(u_{\ell}, v_{\ell}) + t_i c(u_{\ell}, v_{\ell}) = \lambda_{\ell} b(u_{\ell}, v_{\ell}) \quad \text{for all} \quad v_{\ell} \in V_{\ell},$$
$$a(w_{\ell}, u_{\ell}^{\star}) + t_i c(w_{\ell}, u_{\ell}^{\star}) = \overline{\lambda_{\ell}^{\star}} b(w_{\ell}, u_{\ell}^{\star}) \quad \text{for all} \quad w_{\ell} \in V_{\ell},$$

lead to the generalized primal and dual matrix eigenvalue problems

$$(3.2) (A_{\ell} + t_i C_{\ell}) \mathbf{u}_{\ell} = \lambda_{\ell} B_{\ell} \mathbf{u}_{\ell},$$

(3.3)
$$\mathbf{u}_{\ell}^{\star}(A_{\ell} + t_{i} C_{\ell}) = \lambda_{\ell}^{\star} \mathbf{u}_{\ell}^{\star} B_{\ell},$$

corresponding to the discrete homotopy equation

$$\mathcal{H}_{\ell}(t) = (1-t)A_{\ell} + t(A_{\ell} + C_{\ell}) = A_{\ell} + tC_{\ell}.$$

For simple and well-separated eigenvalues that do not bifurcate during the homotopy process, as considered here, it is known [26] that every eigenvalue $\lambda_{\ell}(t)$ of the generalized eigenvalue problems (3.2) and (3.3) is an analytic function in t. Choosing appropriate homotopy stepsizes, the eigenvalues can therefore be continued on an analytic path towards the eigenvalues of $(A_{\ell} + C_{\ell}, B_{\ell})$ [34, 37]. The evolution of an eigenpair as a function of t is called an eigenpath and is denoted by $(\lambda_{\ell}(t), \mathbf{u}_{\ell}(t))$ and $(\lambda_{\ell}^{\star}(t), \mathbf{u}_{\ell}^{\star}(t))$, respectively.

4. Homotopy Error

In this section we analyze the homotopy error which in another context is called *modeling error* [10]. As we solve at the beginning of the homotopy process first a selfadjoint problem, we need to understand how the real eigenvalues of the symmetric problem move to the (potentially complex conjugate) eigenvalues of the nonsymmetric problem.

Lemma 4.1. For the model problem (1.1), the difference between the exact eigenvalues $\lambda(t)$ of the homotopy $\mathcal{H}(t)$ in (3.1) and $\lambda(1)$ can be estimated via

$$|\lambda(1) - \lambda(t)| \lesssim \nu(t) := (1-t)|\beta|_{\infty} (||u(t)|| + ||u^*(t)||) \quad \text{for} \quad 0 \le t \le 1.$$

The constant in the inequality tends to $1/(2b(u(1), u^*(1)))$ as $t \to 1$.

Proof. For the homotopy parameter $0 \le t \le 1$, the primal and dual weak eigenvalue problems have the form

$$a(u(t), v) + tc(u(t), v) = \lambda(t)b(u(t), v)$$
 for all $v \in V$,
 $a(w, u^*(t)) + tc(w, u^*(t)) = \overline{\lambda^*(t)}b(w, u^*(t))$ for all $w \in V$.

Algebraic manipulations yield

$$\begin{split} (\lambda(1) - \lambda(t)) \Big(b(u(1), u^{\star}(1)) + b(u(t), u^{\star}(t)) - b(u(1) - u(t), u^{\star}(1) - u^{\star}(t)) \Big) \\ &= (\lambda(1) - \lambda(t)) \Big(b(u(1), u^{\star}(t)) + b(u(t), u^{\star}(1)) \Big) \\ &= \lambda(1) b(u(1), u^{\star}(t)) + \overline{\lambda^{\star}(1)} b(u(t), u^{\star}(1)) \\ &- \overline{\lambda^{\star}(t)} b(u(1), u^{\star}(t)) - \lambda(t) b(u(t), u^{\star}(1)) \\ &= (1 - t) c(u(1), u^{\star}(t)) + (1 - t) c(u(t), u^{\star}(1)). \end{split}$$

Since β is divergence free, it follows that

$$c(u(1), u^{\star}(t)) = -c(u^{\star}(t), u(1)).$$

Then the Hölder inequality implies that

$$c(u(t), u^{*}(1)) - c(u^{*}(t), u(1)) \leq \|\beta \cdot \nabla u(t)\| \|u^{*}(1)\| + \|\beta \cdot \nabla u^{*}(t)\| \|u(1)\|$$

$$\leq |\beta|_{\infty} (\|u(t)\| + \|u^{*}(t)\|).$$

Since $b(u(t), u^*(t))$ tends to $b(u(1), u^*(1))$ and $b(u(1) - u(t), u^*(1) - u^*(t))$ tends to zero as $t \to 1$, the constant in the eigenvalue error estimate tends to $1/(2b(u(1), u^*(1)))$.

5. A Posteriori Error Estimator

In this section we discuss the a posteriori estimation of the eigenvalue error during the homotopy process. For the design of adaptive algorithms, it is of particular interest to bound the difference between the eigenvalue of the original problem at homotopy step t = 1 and the iterative approximation for a homotopy step $t \leq 1$. Since the exact solution is unknown, this is only based on the computed inexact approximations of right and left eigenvectors and the approximated eigenvalue of $\mathcal{H}_{\ell}(t)$.

Using the a posteriori error bound for the discretization error from [18, 25], we obtain that for any $0 \le t \le 1$,

$$|||u(t) - u_{\ell}(t)||^{2} + |||u^{\star}(t) - u_{\ell}^{\star}(t)||^{2} + |\lambda(t) - \lambda_{\ell}(t)|$$

$$\lesssim \eta^{2}(\lambda_{\ell}(t), u_{\ell}(t), u_{\ell}^{\star}(t)) := \sum_{T \in \mathcal{T}_{\ell}} \left(\eta^{2}(\lambda_{\ell}(t), u_{\ell}(t); T) + \eta^{\star 2}(\lambda_{\ell}(t), u_{\ell}^{\star}(t); T) \right).$$

Here and throughout this paper,

$$\eta^{2}(\lambda_{\ell}(t), u_{\ell}(t); T) := h_{T}^{2} \|\beta \cdot \nabla u_{\ell}(t) - \lambda_{\ell}(t) u_{\ell}(t)\|_{L^{2}(T)}^{2}
+ \sum_{E \in \mathcal{E}_{\ell}(T)} h_{E} \|[\nabla u_{\ell}(t)] \cdot n_{E}\|_{L^{2}(E)}^{2},
\eta^{*2}(\lambda_{\ell}(t), u_{\ell}^{*}(t); T) := h_{T}^{2} \|-\beta \cdot \nabla \overline{u_{\ell}^{*}(t)} - \lambda_{\ell}(t) \overline{u_{\ell}^{*}(t)}\|_{L^{2}(T)}^{2}
+ \sum_{E \in \mathcal{E}_{\ell}(T)} h_{E} \|[\nabla \overline{u_{\ell}^{*}(t)}] \cdot n_{E}\|_{L^{2}(E)}^{2}.$$

Following [24, 40, 42], for the algebraic errors we have the estimate

$$\begin{split} \|u_{\ell}(t) - \tilde{u}_{\ell}(t)\|^{2} + \|u_{\ell}^{\star}(t) - \tilde{u}_{\ell}^{\star}(t)\|^{2} + |\lambda_{\ell}(t) - \tilde{\lambda}_{\ell}(t)| \\ \lesssim \mu^{2}(\tilde{\lambda}_{\ell}(t), \tilde{u}_{\ell}(t), \tilde{u}_{\ell}^{\star}(t)) := \left(\frac{\|\mathbf{r}_{\ell}\|_{B_{\ell}^{-1}}}{\|\mathbf{u}_{\ell}\|_{B_{\ell}}}\right)^{2} + \left(\frac{\|\mathbf{r}_{\ell}^{\star}\|_{B_{\ell}^{-1}}}{\|\mathbf{u}_{\ell}^{\star}\|_{B_{\ell}}}\right)^{2}, \end{split}$$

with the algebraic residuals

$$\mathbf{r}_{\ell} := (A_{\ell} + C_{\ell})\mathbf{u}_{\ell} - \lambda_{\ell}B_{\ell}\mathbf{u}_{\ell}, \quad \mathbf{r}_{\ell}^{\star} := \mathbf{u}_{\ell}^{\star}(A_{\ell} + C_{\ell}) - \lambda_{\ell}^{\star}\mathbf{u}_{\ell}^{\star}B_{\ell},$$

and $\|\mathbf{u}_{\ell}\|_{M} := \sqrt{\mathbf{u}_{\ell}^{*}M\mathbf{u}_{\ell}}$. The constants for the algebraic error estimators in general depend on the condition number of the considered eigenvalue and the gap in the spectrum, both of which are rather hard to assess in general. However, in the case that the eigenvalue of interest is well-conditioned and well-separated from the remaining part of the spectrum, as considered here, the algebraic residuals present a very good measure for the error in the algebraic solver.

Lemma 5.1. Suppose that $|\lambda_{\ell}(t) - \tilde{\lambda}_{\ell}(t)| < 1$. Then, for a fixed $0 \le t \le 1$, the perturbation of the a posteriori error estimator for the discretization error satisfies

$$|\eta(\lambda_{\ell}(t), u_{\ell}(t), u_{\ell}^{\star}(t)) - \eta(\tilde{\lambda}_{\ell}(t), \tilde{u}_{\ell}(t), \tilde{u}_{\ell}^{\star}(t))|^{2} \lesssim \mu^{2}(\tilde{\lambda}_{\ell}(t), \tilde{u}_{\ell}(t), \tilde{u}_{\ell}^{\star}(t)).$$

Proof. The triangle inequality leads to

$$\begin{aligned} &|\eta(\lambda_{\ell}(t), u_{\ell}(t), u_{\ell}^{\star}(t)) - \eta(\tilde{\lambda}_{\ell}(t), \tilde{u}_{\ell}(t), \tilde{u}_{\ell}^{\star}(t))|^{2} \\ &\leq \sum_{T \in \mathcal{T}_{\ell}} h_{T}^{2} \|\beta \cdot \nabla(u_{\ell}(t) - \tilde{u}_{\ell}(t)) - \lambda_{\ell}(t) u_{\ell}(t) + \tilde{\lambda}_{\ell}(t) \tilde{u}_{\ell}(t) \|_{L^{2}(T)}^{2} \\ &+ \sum_{E \in \mathcal{E}_{\ell}} h_{E} \|[\nabla(u_{\ell}(t) - \tilde{u}_{\ell}(t))] \cdot n_{E}\|_{L^{2}(E)}^{2} \\ &+ \sum_{T \in \mathcal{T}_{\ell}} h_{T}^{2} \|-\beta \cdot \nabla(\overline{u_{\ell}^{\star}(t)} - \overline{\tilde{u}_{\ell}^{\star}(t)}) - \lambda_{\ell}(t) \overline{u_{\ell}^{\star}(t)} + \tilde{\lambda}_{\ell}(t) \overline{\tilde{u}_{\ell}^{\star}(t)} \|_{L^{2}(T)}^{2} \\ &+ \sum_{E \in \mathcal{E}_{\ell}} h_{E} \|[\nabla(\overline{u_{\ell}^{\star}(t)} - \overline{\tilde{u}_{\ell}^{\star}(t)})] \cdot n_{E}\|_{L^{2}(E)}^{2}. \end{aligned}$$

The local discrete inverse inequality [11] for $v_{\ell} \in V_{\ell}$ reads

$$h_T^2 \|D^2 v_\ell\|_{L^2(T)}^2 \lesssim \|\nabla v_\ell\|_{L^2(T)}^2.$$

Let $\omega_E := T_+ \cup T_-$ denote the edge patch for two neighboring triangles $T_{\pm} \in \mathcal{T}_{\ell}$ such that $E = T_+ \cap T_-$. This and the trace inequality [11] for $v \in V$

$$||v||_{L^2(E)}^2 \lesssim h_E^{-1} ||v||_{L^2(\omega_E)}^2 + h_E ||\nabla v||_{L^2(\omega_E)}^2$$

together with another application of the triangle inequality yield

$$\begin{split} &|\eta(\lambda_{\ell}(t), u_{\ell}(t), u_{\ell}^{\star}(t)) - \eta(\tilde{\lambda}_{\ell}(t), \tilde{u}_{\ell}(t), \tilde{u}_{\ell}^{\star}(t))|^{2} \\ &\lesssim \sum_{T \in \mathcal{T}_{\ell}} h_{T}^{2} \|\lambda_{\ell}(t) u_{\ell}(t) - \tilde{\lambda}_{\ell}(t) \tilde{u}_{\ell}(t) \|_{L^{2}(T)}^{2} + h_{T}^{2} \|\lambda_{\ell}^{\star}(t) u_{\ell}^{\star}(t) - \tilde{\lambda}_{\ell}^{\star}(t) \tilde{u}_{\ell}^{\star}(t) \|_{L^{2}(T)}^{2} \\ &+ \sum_{T \in \mathcal{T}_{\ell}} h_{T}^{2} |\beta|_{\infty} \left(\|\nabla u_{\ell}(t) - \nabla \tilde{u}_{\ell}(t)\|_{L^{2}(T)}^{2} + \|\nabla u_{\ell}^{\star}(t) - \nabla \tilde{u}_{\ell}^{\star}(t)\|_{L^{2}(T)}^{2} \right) \\ &+ \sum_{E \in \mathcal{E}_{\ell}} \|\nabla u_{\ell}(t) - \nabla \tilde{u}_{\ell}(t)\|_{L^{2}(\omega_{E})}^{2} + \|\nabla u_{\ell}^{\star}(t) - \nabla \tilde{u}_{\ell}^{\star}(t)\|_{L^{2}(\omega_{E})}^{2}. \end{split}$$

The finite overlap of the edge patches ω_E and the Poincaré inequality [11] lead to

$$\begin{aligned} &|\eta(\lambda_{\ell}(t), u_{\ell}(t), u_{\ell}^{\star}(t)) - \eta(\tilde{\lambda}_{\ell}(t), \tilde{u}_{\ell}(t), \tilde{u}_{\ell}^{\star}(t))|^{2} \\ &\lesssim |||u_{\ell}(t) - \tilde{u}_{\ell}(t)|||^{2} + |||u_{\ell}^{\star}(t) - \tilde{u}_{\ell}^{\star}(t)|||^{2} \\ &+ ||\lambda_{\ell}(t)u_{\ell}(t) - \tilde{\lambda}_{\ell}(t)\tilde{u}_{\ell}(t)||^{2} + ||\lambda_{\ell}^{\star}(t)u_{\ell}^{\star}(t) - \tilde{\lambda}_{\ell}^{\star}(t)\tilde{u}_{\ell}^{\star}(t)||^{2} \\ &\lesssim |||u_{\ell}(t) - \tilde{u}_{\ell}(t)|||^{2} + |||u_{\ell}^{\star}(t) - \tilde{u}_{\ell}^{\star}(t)||^{2} + ||\lambda_{\ell}(t) - \tilde{\lambda}_{\ell}(t)||^{2}. \end{aligned}$$

The assumption $|\lambda_{\ell}(t) - \tilde{\lambda}_{\ell}(t)| < 1$ completes the proof.

Lemma 5.2. For the model problem (1.1), the difference between the iterative eigenvalue $\tilde{\lambda}_{\ell}(t)$ in the homotopy $\mathcal{H}_{\ell}(t)$ and the continuous

eigenvalue $\lambda(1)$ of the original problem (1.1) can be estimated a posteriori via

$$|\lambda(1) - \tilde{\lambda}_{\ell}(t)| \lesssim \nu(\tilde{\lambda}_{\ell}(t), \tilde{u}_{\ell}(t), \tilde{u}_{\ell}^{\star}(t)) + \eta^{2}(\tilde{\lambda}_{\ell}(t), \tilde{u}_{\ell}(t), \tilde{u}_{\ell}^{\star}(t)) + \mu^{2}(\tilde{\lambda}_{\ell}(t), \tilde{u}_{\ell}(t), \tilde{u}_{\ell}^{\star}(t))$$

in terms of

$$\begin{split} \nu(\tilde{\lambda}_{\ell}(t), \tilde{u}_{\ell}(t), \tilde{u}_{\ell}^{\star}(t)) &:= (1-t)|\beta|_{\infty} \left(\|\tilde{u}_{\ell}(t)\| + \|\tilde{u}_{\ell}^{\star}(t)\| \right) \\ &+ (1-t)|\beta|_{\infty} \left(\eta(\tilde{\lambda}_{\ell}(t), \tilde{u}_{\ell}(t), \tilde{u}_{\ell}^{\star}(t)) + \mu(\tilde{\lambda}_{\ell}(t), \tilde{u}_{\ell}(t), \tilde{u}_{\ell}^{\star}(t)) \right). \end{split}$$

Proof. The triangle inequality gives

$$|\lambda(1) - \tilde{\lambda}_{\ell}(t)| \le |\lambda(1) - \lambda(t)| + |\lambda(t) - \lambda_{\ell}(t)| + |\lambda_{\ell}(t) - \tilde{\lambda}_{\ell}(t)|.$$

The first term is estimated via Lemma 4.1 as

$$\begin{split} |\lambda(1) - \lambda(t)| &\lesssim (1 - t)|\beta|_{\infty} \left(|||u(t)||| + |||u^{\star}(t)||| \right) \\ &\leq (1 - t)|\beta|_{\infty} \left(|||\tilde{u}_{\ell}(t)||| + |||\tilde{u}_{\ell}^{\star}(t)||| \right) \\ &+ (1 - t)|\beta|_{\infty} \left(|||u(t) - u_{\ell}(t)||| + |||u_{\ell}(t) - \tilde{u}_{\ell}(t)||| \right) \\ &+ (1 - t)|\beta|_{\infty} \left(|||u^{\star}(t) - u^{\star}_{\ell}(t)||| + |||u^{\star}_{\ell}(t) - \tilde{u}^{\star}_{\ell}(t)||| \right). \end{split}$$

The a posteriori error bound and Lemma 5.1 lead to

$$|||u(t) - u_{\ell}(t)|| \lesssim \eta(\tilde{\lambda}_{\ell}(t), \tilde{u}_{\ell}(t), \tilde{u}_{\ell}^{\star}(t)) + \mu(\tilde{\lambda}_{\ell}(t), \tilde{u}_{\ell}(t), \tilde{u}_{\ell}^{\star}(t)),$$

$$|||u^{\star}(t) - u_{\ell}^{\star}(t)|| \lesssim \eta(\tilde{\lambda}_{\ell}(t), \tilde{u}_{\ell}(t), \tilde{u}_{\ell}^{\star}(t)) + \mu(\tilde{\lambda}_{\ell}(t), \tilde{u}_{\ell}(t), \tilde{u}_{\ell}^{\star}(t)).$$

The algebraic error estimates

$$\|u_{\ell}(t) - \tilde{u}_{\ell}(t)\| \lesssim \mu(\tilde{\lambda}_{\ell}(t), \tilde{u}_{\ell}(t), \tilde{u}_{\ell}^{\star}(t)),$$

$$\|u_{\ell}^{\star}(t) - \tilde{u}_{\ell}^{\star}(t)\| \lesssim \mu(\tilde{\lambda}_{\ell}(t), \tilde{u}_{\ell}(t), \tilde{u}_{\ell}^{\star}(t))$$

then complete the estimate of the first term. The second term is estimated with Lemma 5.1 as

$$|\lambda(t) - \lambda_{\ell}(t)| \lesssim \eta^{2}(\tilde{\lambda}_{\ell}(t), \tilde{u}_{\ell}(t), \tilde{u}_{\ell}^{\star}(t)) + \mu^{2}(\tilde{\lambda}_{\ell}(t), \tilde{u}_{\ell}(t), \tilde{u}_{\ell}^{\star}(t))$$

and the third term again with the algebraic error estimate

$$|\lambda_{\ell}(t) - \tilde{\lambda}_{\ell}(t)| \lesssim \mu^{2}(\tilde{\lambda}_{\ell}(t), \tilde{u}_{\ell}(t), \tilde{u}_{\ell}^{\star}(t)).$$

6. Algorithms

This section combines the homotopy method with the adaptive finite element method and balances the homotopy error, the discretization error and the approximation error. An important factor in the presented algorithms is the stepsize control for the homotopy steps. A very small τ assures that the homotopy method follows the eigenpath of the desired eigenvalue and eigenvector on the expense of large computational costs. If τ is too large, then the method may not capture a crossing or joining of eigenvalues and jump to a different eigenpath. Therefore, the goal is to choose τ in an optimal way, such that it will

minimize the computational effort and keep track of the eigenpath. To achieve this, adaptive stepsize control techniques that are well established in the numerical solution of ordinary differential equations [22] may be employed, e.g., predictor-corrector procedures as they are commonly used [34]. However, the combination of the homotopy approach with the adaptive finite element method requires a modification of the adaptive stepsize control techniques. Future work will also have to include methods that detect multiple eigenvalues, bifurcation in the paths, ill-conditioning, or the treatments of jumps in the eigenpaths.

At this stage, under the given assumptions, the following simple stepsize control can be applied. If the number of required refinement steps for the homotopy parameters t_i and $t_i + \tau$ differs significantly, then the homotopy step for $t_i + \tau$ is rejected and $t_i + q\tau$ for some 0 < q < 1 is used. If the number of refinements is small, then the stepsize τ is preserved or even increased by choosing $\tau = q^{-1}\tau$. This simple idea allows to describe the dependence of the stepsize not only on the solution but also on the mesh adaptation process.

In the following, to gain understanding about balancing of the different errors, we present three different adaptive algorithms for the homotopy driven eigenvalue problem. In Algorithm 1, a fixed stepsize τ for the homotopy is considered in order to analyze the influence of the homotopy error ν on the mesh adaptation process. Algorithm 2 considers an adaptive stepsize control for the homotopy, based on the number of refinements required to balance the discretization error η and the desired accuracy ε . Algorithm 3 then finally combines the two concepts from Algorithms 1 and 2. In order to illustrate the differences between the three algorithms their main ideas are depicted in Figure 2.

In all three algorithms, ρ denotes the accuracy for the matrix eigensolver, $0 < \omega < 1$ the parameter in the relative accuracy condition for the algebraic approximation error, $0 < \delta < 1$ the parameter balancing

Estimate & Solve

```
Input: \mathcal{T}, t, \rho, \omega, \tilde{\mathbf{u}}, \tilde{\mathbf{u}}^*

1: [(A+C), B] = \text{Create AEVP}(\mathcal{T}, t)

2: [\mu, \tilde{\mathbf{u}}, \tilde{\mathbf{u}}^*] = \text{Solve AEVP}(A+C, B, \rho, \tilde{\mathbf{u}}, \tilde{\mathbf{u}}^*)

3: Compute \eta

4: \rho = 2\eta

5: while \mu > \omega \eta do

6: \rho = \frac{\rho}{2}

7: [\mu, \tilde{\mathbf{u}}, \tilde{\mathbf{u}}^*] = \text{Solve AEVP}(A+C, B, \rho, \tilde{\mathbf{u}}, \tilde{\mathbf{u}}^*)

8: Compute \eta

9: end while

10: Compute \nu

Output: \eta, \nu, \mu, \lambda, \tilde{\mathbf{u}}, \tilde{\mathbf{u}}^*
```

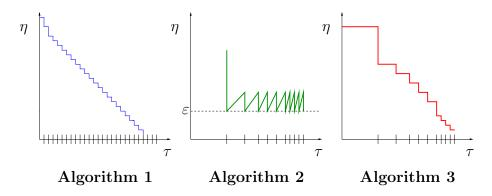


FIGURE 2. Schematic view of three homotopy-based algorithms.

the discretization and homotopy error estimators and $0 < \theta < 1$ the marking parameter for the bulk marking strategy. In Algorithms 2 and 3, γ denotes the maximal number of refinement steps in each homotopy step and τ is the starting stepsize for the homotopy, while in Algorithm 1 it is the fixed stepsize.

The basic mesh adaptation method is given by the procedures Estimate & Solve, Mark and Refine as described in Section 2. In each refinement step, the generalized algebraic eigenvalue problem (AEVP) for ((A+tC), B) for a given mesh \mathcal{T} and parameter t is solved and the corresponding error estimators η , ν and μ are computed in the function Estimate & Solve (see above). The approximation of the eigenpair is considered to be accurate if the estimate for the complete algebraic approximation error μ , (both for the left and right eigenvectors), is smaller then the discretization error η , up to some fixed constant ω (see line 5). This is achieved by a geometric decrease of the tolerance ρ for the iterative solver starting from $\rho = 2\eta$ (lines 4–6). The algebraic eigenvalue problem is solved using the Arpack [32] implementation of the implicitly restarted Arnoldi method for nonsymmetric eigenvalue problems. The size of the constructed Krylov subspaces is chosen to be as small as possible, see [40], and the approximations of the right and left eigenvectors from the previous iteration are taken as starting values for the new Arnoldi step. Note that here the final accuracy ε of the solution is not required at every step, only the relation between the discretization error and the algebraic approximation error is used to stop the procedure.

6.1. Algorithm 1. The first algorithm introduces a homotopy method with fixed stepsize τ . For the initial homotopy parameter $t_0 = 0$, the corresponding Laplace eigenvalue problem is solved on the initial mesh $\mathcal{T}_0(t_0)$, where the algebraic eigenvalue problem is solved up to tolerance $\rho(t_0)$, and the corresponding discretization and homotopy

error estimators $\eta_0(t_0)$, $\nu_0(t_0)$ are determined (line 3–6). This initial step is the same for all three algorithms.

In order to balance the discretization error, the homotopy error, and the desired accuracy ε , the adaptive mesh refinement method is used (lines 9–15). The mesh adaptation process is repeated as long as the discretization error dominates over the homotopy error multiplied by a balancing factor δ or is larger than the desired accuracy ε (line 9). Throughout the adaptive loop, sequences of meshes $\mathcal{T}_i(t_k)$, error estimators $\eta_i(t_k), \nu_i(t_k), \mu_i(t_k)$ and eigentriple approximations $(\lambda_i(t_k), \tilde{\mathbf{u}}_i(t_k), \tilde{\mathbf{u}}_i^{\star}(t_k))$ are assembled. To avoid unnecessary computational work, the algebraic eigenvalue problem is solved only up to the accuracy $\rho(t_k)$, which depends on the discretization error $\eta_i(t_k)$ [40] (see line 15 and the Estimate & Solve function for details). When the condition in line 9 does not hold, a new homotopy parameter $t_{k+1} = t_k + \tau$ is chosen and the new adaptation process starts with a previously obtained approximation taken as initial guess (line 13). Here $P_{i,j-1}$ denotes the prolongation matrix from the last coarse mesh $\mathcal{T}_{i-1}(t_k)$ to the refined mesh $\mathcal{T}_i(t_k)$ (line 12–13). Note that the final mesh derived for the former homotopy parameter is taken as the initial mesh for the new computations (line 3). After a fixed number of

Algorithm 1

```
Input: t_0 = 0, \tau, \mathcal{T}_0(t_0), \rho, \varepsilon, \omega, \delta, \ \tilde{\mathbf{u}}_0(t_0), \ \tilde{\mathbf{u}}_0^{\star}(t_0)
   1: \ell = 0, k = 0
   2: while t_k \leq 1 do
                \mathcal{T}_0(t_k) = \mathcal{T}_\ell(t_{k-1})
               \rho(t_k) = \rho
   4:
                [\tilde{\mathbf{u}}_0(t_k), \tilde{\mathbf{u}}_0^{\star}(t_k)] = [\tilde{\mathbf{u}}_{\ell}(t_{k-1}), \tilde{\mathbf{u}}_{\ell}^{\star}(t_{k-1})]
   5:
               [\eta_0(t_k),\nu_0(t_k),\tilde{\mathbf{u}}_0(t_k),\tilde{\mathbf{u}}_0^{\star}(t_k)] = \texttt{Estimate \& Solve}(\mathcal{T}_0(t_k),t_k,\rho(t_k),\omega,\tilde{\mathbf{u}}_0(t_k),\tilde{\mathbf{u}}_0^{\star}(t_k))
    7:
               \rho(t_k) = \eta_0(t_k)
               j = 0
   8:
               while \eta_i(t_k) > \max(\delta \nu_i(t), \varepsilon) do
   9:
 10:
                     j = j + 1
                     \mathcal{M}_i(t_k) = \text{Mark}(\eta_i(t_k), \theta)
 11:
                     \mathcal{T}_j(t_k) = \mathtt{Refine}(\mathcal{T}_{j-1}(t_k), \mathcal{M}_j(t_k))
 12:
                     [\tilde{\mathbf{u}}_{j}(t_{k}), \tilde{\mathbf{u}}_{j}^{\star}(t_{k})] = [P_{j,j-1}\tilde{\mathbf{u}}_{j-1}(t_{k}), P_{j,j-1}\tilde{\mathbf{u}}_{j-1}^{\star}(t_{k})]
 13:
 14:
                     [\eta_i(t_k), \nu_i(t_k), \tilde{\mathbf{u}}_i(t_k), \tilde{\mathbf{u}}_i^{\star}(t_k)] = \texttt{Estimate\&Solve}(\mathcal{T}_i(t_k), t_k, \rho(t_k), \omega, \tilde{\mathbf{u}}_i(t_k), \tilde{\mathbf{u}}_i^{\star}(t_k))
                     \rho(t_k) = \eta_i(t_k)
 15:
               end while
 16:
 17:
               \ell = \ell + j
               t_{k+1} = t_k + \tau, \ k = k+1
 18:
 19: end while
Output: \lambda(1), \tilde{\mathbf{u}}(1), \tilde{\mathbf{u}}^{\star}(1)
```

homotopy steps, t_k reaches its final value 1 and the algorithm returns the approximated eigenvalue and eigenvector.

The final number of refinement levels reached up to the parameter t_k is denoted by ℓ , while j is a refinement index for the current parameter t_k . This distinction is made to separate a sequence of meshes for a single homotopy step from the final sequence obtained for the whole algorithm. It has particular importance for the next two algorithms.

Although controlling the homotopy error is beneficial, however, an arbitrary fixed choice of the homotopy stepsize, in general, will not work, especially for more complicated problems. In the nonsymmetric case the eigenvalues move according to their condition number [44]. Ill-conditioned eigenvalues may move very fast as a function of t. The lack of an analogue of the min-max theorem [20] for nonsymmetric problems makes the localization of an eigenvalue very hard. In particular, it may be difficult to guarantee fast convergence of the iterative eigensolver to the eigenvalue of interest for the next homotopy parameter $t_k + \tau$ even with the correct starting eigenvalue for a certain parameter t_k if the stepsize τ is chosen too large. On the other hand, choosing τ very small leads to a large number of homotopy steps, and since for each step the whole adaptive mesh refinement loop has to be performed, this may lead to large computational effort.

6.2. Algorithm 2. In Algorithm 2 an adaptive stepsize control for the homotopy is introduced. Starting with an initial stepsize τ , the first approximation is computed to assure that the discretization error $\eta_i(t_k)$ is smaller than the fixed, desired accuracy ε (line 9). No dependence on the homotopy error is considered here. Additionally, for each homotopy parameter only a fixed number of refinement steps γ inside the adaptive loop is allowed (line 10). If the adaptive loop needs more refinement steps than γ , then the eigenvalue problems for parameters t_k and $t_k + \tau$ differ too much and the stepsize τ should be decreased to ensure good approximations in the eigenvalue continuation. In that case, the algorithm rejects the current homotopy step (lines 11–13), sets up a new stepsize $\tau = q\tau$ (line 12), for some 0 < q < 1, and starts the adaptation loop for the new homotopy parameter $t_k + \tau$. If the number of refinements is smaller than γ , then the algorithm attempts to increase the stepsize to $q^{-1}\tau$ (line 25). Otherwise τ is preserved in the next homotopy step. At this point, the previously introduced distinction between global and local refinement indices ℓ and j is used to carry out the rejection step, while keeping the right mesh hierarchy. Meshes obtained for the rejected homotopy parameter will not be considered in the final sequence of meshes.

Note that here the initial mesh for the new homotopy parameter is taken as the last but one mesh obtained for the previous homotopy step (lines 3 and 23). If the stepsizes were chosen optimally and the

Algorithm 2

```
Input: t_0 = 0, \tau, q, \mathcal{T}_0(t_0), \rho, \varepsilon, \omega, \gamma, \ \tilde{\mathbf{u}}_0(t_0), \ \tilde{\mathbf{u}}_0^{\star}(t_0)
   1: \ell = 0, k = 0
   2: while t_k < 1 do
              \mathcal{T}_0(t_k) = \mathcal{T}_{\ell-1}(t_{k-1})
   3:
              \rho(t_k) = \rho
   4:
               [\tilde{\mathbf{u}}_0(t_k), \tilde{\mathbf{u}}_0^{\star}(t_k)] = [\tilde{\mathbf{u}}_{\ell-1}(t_{k-1}), \tilde{\mathbf{u}}_{\ell-1}^{\star}(t_{k-1})]
   5:
   6:
              [\eta_0(t_k), \nu_0(t_k), \tilde{\mathbf{u}}_0(t_k), \tilde{\mathbf{u}}_0^{\star}(t_k)] = \texttt{Estimate \& Solve}(\mathcal{T}_0(t_k), t_k, \rho(t_k), \omega, \tilde{\mathbf{u}}_0(t_k), \tilde{\mathbf{u}}_0^{\star}(t_k))
   7:
              \rho(t_k) = \eta_0(t_k)
              j = 0
   8:
   9:
              while \eta_i(t_k) > \varepsilon do
 10:
                   if j > \gamma then
                         k = k - 1
 11:
                         \tau = q\tau
 12:
                         j = 0
 13:
                         break
 14:
                   end if
 15:
 16:
                   j = j + 1
 17:
                    \mathcal{M}_i(t_k) = \text{Mark}(\eta_i(t_k), \theta)
                    \mathcal{T}_i(t_k) = \mathtt{Refine}(\mathcal{T}_{i-1}(t_k), \mathcal{M}_i(t_k))
 18:
                   [\tilde{\mathbf{u}}_{i}(t_{k}), \tilde{\mathbf{u}}_{i}^{\star}(t_{k})] = [P_{i,j-1}\tilde{\mathbf{u}}_{j-1}(t_{k}), P_{i,j-1}\tilde{\mathbf{u}}_{i-1}^{\star}(t_{k})]
 19:
 20:
                   [\eta_j(t_k), \nu_j(t_k), \tilde{\mathbf{u}}_j(t_k), \tilde{\mathbf{u}}_j^{\star}(t_k)] = \texttt{Estimate\&Solve}(\mathcal{T}_j(t_k), t_k, \rho(t_k), \omega, \tilde{\mathbf{u}}_j(t_k), \tilde{\mathbf{u}}_i^{\star}(t_k))
 21:
                   \rho(t_k) = \eta_i(t_k)
 22:
              end while
              \ell = \ell + i - 1
 23:
 24:
              if j < \gamma then
                    \tau = q^{-1}\tau
 25:
              end if
 26:
              t_{k+1} = \min(t_k + \tau, 1), \ k = k+1
 27:
 28: end while
Output: \lambda_{\ell}(1), \tilde{\mathbf{u}}_{\ell}(1), \tilde{\mathbf{u}}^{\star}(1)
```

consecutive problems do not differ too much, then the previous mesh should be a good starting mesh for the next step. In this way the continuation of meshes is also guaranteed. At the beginning it is reasonable to allow τ to be large and let the algorithm adapt the stepsize by itself. It is obvious, however, that if the total error is dominated by the homotopy error $\nu_{\ell}(t_k)$, then driving the discretization error $\eta_{\ell}(t_k)$ in each homotopy step below ε may lead to large computational effort. Currently, no analysis of the optimal choice of γ is known, that will lead to the minimal number of refinement steps.

6.3. **Algorithm 3.** The third algorithm combines both ideas of controlling the homotopy error and using adaptive stepsize control. In this way the homotopy method accepts only the approximations which

Algorithm 3

```
Input: t_0 = 0, \tau, q, \mathcal{T}_0(t_0), \rho, \varepsilon, \omega, \delta, \gamma, \tilde{\mathbf{u}}_0(t_0), \tilde{\mathbf{u}}_0^{\star}(t_0)
   1: \ell = 0, k = 0
   2: while t_k \le 1 \& t_{k-1} < 1 \text{ do}
   3:
              \mathcal{T}_0(t_k) = \mathcal{T}_{\ell-1}(t_{k-1})
              \rho(t_k) = \rho
   4:
              [\tilde{\mathbf{u}}_0(t_k), \tilde{\mathbf{u}}_0^{\star}(t_k)] = [\tilde{\mathbf{u}}_{\ell-1}(t_{k-1}), \tilde{\mathbf{u}}_{\ell-1}^{\star}(t_{k-1})]
   5:
   6:
              [\eta_0(t_k),\nu_0(t_k),\tilde{\mathbf{u}}_0(t_k),\tilde{\mathbf{u}}_0^{\star}(t_k)] = \mathtt{Estimate} \ \& \ \mathtt{Solve}(\mathcal{T}_0(t_k),t_k,\rho(t_k),\omega,\tilde{\mathbf{u}}_0(t_k),\tilde{\mathbf{u}}_0^{\star}(t_k))
   7:
              \rho(t_k) = \eta_0(t_k)
              j = 0
   8:
   9:
              while \eta_i(t_k) > \max(\delta \nu_i(t_k), \varepsilon) do
 10:
                   if j > \gamma then
                         k = k - 1
 11:
                         \tau = q\tau
 12:
                         j = 0
 13:
                         break
 14:
                   end if
 15:
                   j = j + 1
 16:
 17:
                    \mathcal{M}_i(t_k) = \text{Mark}(\eta_i(t_k), \theta)
                    \mathcal{T}_j(t_k) = \mathtt{Refine}(\mathcal{T}_{j-1}(t_k), \mathcal{M}_j(t_k))
 18:
                   [\tilde{\mathbf{u}}_{i}(t_{k}), \tilde{\mathbf{u}}_{i}^{\star}(t_{k})] = [P_{i,j-1}\tilde{\mathbf{u}}_{j-1}(t_{k}), P_{i,j-1}\tilde{\mathbf{u}}_{i-1}^{\star}(t_{k})]
 19:
 20:
                   [\eta_j(t_k), \nu_j(t_k), \tilde{\mathbf{u}}_j(t_k), \tilde{\mathbf{u}}_j^{\star}(t_k)] = \texttt{Estimate\&Solve}(\mathcal{T}_j(t_k), t_k, \rho(t_k), \omega, \tilde{\mathbf{u}}_j(t_k), \tilde{\mathbf{u}}_i^{\star}(t_k))
 21:
                   \rho(t_k) = \eta_i(t_k)
 22:
              end while
              \ell = \ell + i - 1
 23:
 24:
              if j < \gamma then
                    \tau = q^{-1}\tau
 25:
 26:
              end if
              t_{k+1} = \min(t_k + \tau, 1), k = k + 1
 28: end while
Output: \lambda_{\ell}(1), \tilde{\mathbf{u}}_{\ell}(1), \tilde{\mathbf{u}}^{\star}(1)
```

are of a desired accuracy and whose computational cost is reasonable. Simultaneously adaptation in space, in the homotopy and for the iterative solver is applied. During the mesh adaptation the discretization error $\eta_j(t_k)$ is adapted to be smaller than the homotopy error $\nu_j(t_k)$ as in Algorithm 1. Again the approximation error $\mu_j(t_k)$ is adjusted by the Estimate & Solve function, to avoid computing a solution that is too accurate in comparison to the discretization error $\eta_j(t_k)$. The adaptation of the homotopy parameter t is based on the maximal number of refinement levels γ as in Algorithm 2.

7. Numerical Experiments

This section presents some numerical results obtained with the three adaptive homotopy Algorithms 1–3 presented in Section 6. As a model problem we consider

$$-\Delta u + \beta \cdot \nabla u = \lambda u$$
 in Ω and $u = 0$ on $\partial \Omega$

with Ω being either the unit square or the L-shaped domain and λ being the eigenvalue with smallest real part, which is known to be simple and well-separated [16] for all $0 \le t \le 1$. Thus it will not bifurcate and the evolution of the eigenvalue follows an analytic path. In order to calculate the eigenvalue errors we computed some reference values obtained by Aitken extrapolation on uniform meshes [2].

In order to avoid unnecessary computational work in the algebraic eigensolver Arpack [32], in all experiments the number k of Arnoldi vectors equals 3 and the maximal number MXITER of Arnoldi restarts is set to 1 [32]. The experiments were run on a AMD Phenom II X6 2,8 GHz processor with 8GB RAM using the programming environment MATLAB R2010a [39].

The homotopy starts with the simple symmetric eigenvalue problem with known smallest eigenvalue $\lambda(t_0) = 2\pi^2$ for the unit square and known approximation $\lambda(t_0) \approx 9.6397238440219$ [48] for the L-shaped domain.

To recall the motivation of the homotopy method, it is important to note that for general non-selfadjoint problems, there is no guarantee that we achieve convergence to an eigenvalue of interest if standard methods are used. Experiments show that with a small number of Arnoldi vectors (i.e., a low dimensional Krylov subspace,) and a random starting vector Arpack does not find any good approximation to an eigenvalue for t=1 even for very fine meshes. Thus, stable adaptive mesh refinement is not possible with a low cost variation of the Arnoldi method in contrast to the situation for selfadjoint problems in [40].

On the other hand, the following numerical experiments show that, starting from the symmetric problem and following the eigenpath lead to accurate approximations of the desired eigenvalue of the original non-selfadjoint problem. In other words, we can view our algorithms as means to provide a starting vector for the non-selfadjoint problem which is sufficiently close to the eigenvector of interest. Therefore, most of the computational work is expected to occur in the last homotopy step t=1 which is confirmed by the numerical experiments.

Note, however, that for large convection parameters β the eigenvalue problem is very ill-conditioned such that the homotopy stepsize tends to zero and the Algorithms 2 and 3 fail to converge. In the following, for our experiments we restrict ourselves to some reasonable parameters β . In any case, it is necessary to use a lower bound for the stepsize.

| t | $\eta_{\ell}(t)$ | $ u_{\ell}(t)$ | $\mu_{\ell}(t)$ | error estimator |
|----------------------|------------------|----------------|-----------------|-----------------|
| 0.0 | 18.7972 | 267.9989 | 0.0025677 | 286.7986 |
| $\parallel 0.1 \mid$ | 21.9037 | 250.3131 | 0.0003188 | 272.2171 |
| 0.2 | 17.6390 | 224.2302 | 0.0042579 | 241.8735 |
| 0.3 | 14.7243 | 204.8199 | 0.0066615 | 219.5508 |
| $\parallel 0.4 \mid$ | 12.0933 | 185.7716 | 0.0054502 | 197.8704 |
| $\parallel 0.5 \mid$ | 10.1746 | 167.8197 | 0.0560768 | 178.0503 |
| 0.6 | 7.8788 | 142.9867 | 0.0189887 | 150.8845 |
| 0.7 | 11.0907 | 121.0055 | 0.0577501 | 132.1540 |
| 0.8 | 8.4339 | 85.4466 | 0.0206147 | 93.9012 |
| $\parallel 0.9 \mid$ | 3.4934 | 44.0072 | 0.0025632 | 47.5031 |
| 1.0 | 0.0854 | 0.0000 | 0.0008344 | 0.0862 |

Table 1. The discretization $\eta_{\ell}(t)$, the homotopy $\nu_{\ell}(t)$, and the iteration $\mu_{\ell}(t)$ error estimator for all homotopy steps t in Algorithm 1 for Example 1.

| t | $	ilde{\lambda}_\ell(t)$ | $\frac{ \lambda_{\ell}(1) - \tilde{\lambda}_{\ell}(t) }{ \lambda_{\ell}(1) }$ | #DOF | CPU time |
|-----------------|--------------------------|---|--------|----------|
| 0.0 | 20.31171 | 0.83037 | 65 | 0.04 |
| $\mid 0.1 \mid$ | 21.19837 | 0.82296 | 65 | 0.05 |
| 0.2 | 23.76193 | 0.80155 | 114 | 0.09 |
| $\mid 0.3 \mid$ | 28.68327 | 0.76045 | 222 | 0.13 |
| $\mid 0.4 \mid$ | 35.57882 | 0.70286 | 436 | 0.17 |
| $\mid 0.5 \mid$ | 44.58901 | 0.62762 | 838 | 0.24 |
| 0.6 | 55.71845 | 0.53467 | 1607 | 0.35 |
| $\mid 0.7 \mid$ | 68.87482 | 0.42479 | 1607 | 0.41 |
| 0.8 | 83.83805 | 0.29983 | 3075 | 0.66 |
| 0.9 | 100.83461 | 0.15788 | 10370 | 1.86 |
| 1.0 | 119.74434 | 0.00004 | 587509 | 127.34 |

TABLE 2. The eigenvalue approximation $\tilde{\lambda}_{\ell}(t)$, the relative eigenvalue error $\frac{|\lambda_{\ell}(1) - \tilde{\lambda}_{\ell}(t)|}{|\lambda_{\ell}(1)|}$, the number of degrees of freedom (#DOF), and the CPU time for all homotopy steps t in Algorithm 1 applied to Example 1.

Example 1. For this example let Ω be the (convex) unit square $\Omega = (0,1) \times (0,1)$. We choose the convection parameter $\beta = (20,0)^T$, the starting point of the homotopy $t_0 = 0$, the marking parameter $\theta = 0.3$, the balancing parameter of the discretization and approximation error estimators $\omega = 0.1$, the stepsize update parameter q = 1/2, the number of refinement steps $\gamma = 2$, the overall accuracy $\varepsilon = 10^{-1}$, the initial tolerance for the iterative solver $\rho = 1$ and the balancing parameter of the homotopy and discretization error estimators $\delta = 0.1$. A reference

| | t | $\eta_\ell(t)$ | $ u_{\ell}(t)$ | $\mu_{\ell}(t)$ | error estimator |
|---|-----|----------------|----------------|-----------------|-----------------|
| 0 | .00 | 0.0725 | 183.1140 | 0.0000000 | 183.1865 |
| 0 | .25 | 0.0649 | 156.7655 | 0.0000002 | 156.8303 |
| 0 | .50 | 0.0740 | 136.5043 | 0.0000012 | 136.5783 |
| 0 | .75 | 0.0640 | 88.4754 | 0.0000598 | 88.5395 |
| 1 | .00 | 0.0783 | 0.0000 | 0.0004680 | 0.0788 |

TABLE 3. The discretization $\eta_{\ell}(t)$, the homotopy $\nu_{\ell}(t)$, and the iteration $\mu_{\ell}(t)$ error estimator for all homotopy steps t in Algorithm 2 applied to Example 1.

| | t | $	ilde{\lambda}_\ell(t)$ | $\frac{ \lambda_{\ell}(1) - \tilde{\lambda}_{\ell}(t) }{ \lambda_{\ell}(1) }$ | #DOF | CPU time |
|---|------|--------------------------|---|--------|----------|
| | 0.00 | 19.74139 | 0.83513 | 18420 | 2.62 |
| (| 0.25 | 25.98903 | 0.78295 | 48506 | 20.51 |
| (| 0.50 | 44.73837 | 0.62637 | 124817 | 40.28 |
| (| 0.75 | 75.98888 | 0.36538 | 366519 | 112.36 |
| 1 | 1.00 | 119.74216 | 0.00002 | 641569 | 278.09 |

TABLE 4. The eigenvalue approximation $\tilde{\lambda}_{\ell}(t)$, the relative eigenvalue error $\frac{|\lambda_{\ell}(1) - \tilde{\lambda}_{\ell}(t)|}{|\lambda_{\ell}(1)|}$, the number of degrees of freedom (#DOF), and the CPU time for all homotopy steps t in Algorithm 2 applied to Example 1.

| t | $\eta_\ell(t)$ | $ u_{\ell}(t)$ | $\mu_{\ell}(t)$ | error estimator |
|--------|----------------|----------------|-----------------|-----------------|
| 0.0000 | 18.7972 | 267.9987 | 0.0025668 | 286.7984 |
| 0.2500 | 21.9560 | 224.1103 | 0.0070254 | 246.0733 |
| 0.5000 | 12.7398 | 173.0761 | 0.1539409 | 185.9698 |
| 0.7500 | 6.2305 | 99.7848 | 0.0008341 | 106.0161 |
| 0.8750 | 5.1172 | 54.7893 | 0.0003906 | 59.9069 |
| 0.9375 | 1.8715 | 27.6650 | 0.0001211 | 29.5367 |
| 0.9688 | 1.1430 | 14.0956 | 0.0271601 | 15.2658 |
| 0.9844 | 0.6630 | 7.0425 | 0.0141278 | 7.7196 |
| 0.9922 | 0.2189 | 3.4744 | 0.0006248 | 3.6940 |
| 1.0000 | 0.0745 | 0.0000 | 0.0020618 | 0.0765 |

Table 5. The discretization $\eta_{\ell}(t)$, the homotopy $\nu_{\ell}(t)$, and the iteration $\mu_{\ell}(t)$ error estimator for all homotopy steps t concerning Algorithm 3 applied to Example 1.

value for the eigenvalue with the smallest real part is given by

$$\lambda \approx 119.7392.$$

In general, one can observe that all three algorithms lead to a finite sequence of homotopy steps and to an adequate approximation of the

| t | $\widetilde{\lambda}_{\ell}(t)$ | $\frac{ \lambda_{\ell}(1) - \tilde{\lambda}_{\ell}(t) }{ \lambda_{\ell}(1) }$ | #DOF | CPU time |
|--------|---------------------------------|---|--------|----------|
| 0.0000 | 20.31171 | 0.83037 | 65 | 0.04 |
| 0.2500 | 25.86284 | 0.78401 | 112 | 0.25 |
| 0.5000 | 44.52525 | 0.62815 | 661 | 0.45 |
| 0.7500 | 75.97150 | 0.36553 | 3613 | 0.88 |
| 0.8750 | 96.37374 | 0.19514 | 6538 | 5.20 |
| 0.9375 | 107.66847 | 0.10081 | 21936 | 22.60 |
| 0.9688 | 113.63394 | 0.05099 | 40027 | 53.26 |
| 0.9844 | 116.67842 | 0.02556 | 71610 | 194.81 |
| 0.9922 | 118.19399 | 0.01290 | 226196 | 358.30 |
| 1.0000 | 119.76367 | 0.00020 | 685571 | 587.75 |

TABLE 6. The eigenvalue approximation $\tilde{\lambda}_{\ell}(t)$, the relative error $\frac{|\lambda_{\ell}(1) - \tilde{\lambda}_{\ell}(t)|}{|\lambda_{\ell}(1)|}$, the number of degrees of freedom (#DOF), and the CPU time for all homotopy steps t in Algorithm 3 for Example 1.

eigenvalue of interest at the last step t=1. Notice that for all algorithms, more or less, most of the computational work is done at the last step and therefore for the final problem. This can be seen in Tables 2, 4 and 6 when comparing the CPU time after the last step to the previous one. Note that here we only present the data for the best approximation of each homotopy step and not those for the intermediate approximations.

In Algorithm 1 the fixed homotopy stepsize $\tau=0.1$ is chosen. Tables 1 and 2 for Algorithm 1 show that a small homotopy stepsize leads to a sequence where the second last homotopy step t=0.9 does involve a small discrete problem, i.e., $\#\mathrm{DOF}=10370$. Therefore, most of the refinement is done only in the last homotopy step t=1, when the final accuracy is reached. Thus, the computational overhead introduced by the homotopy is minor for the right choice of homotopy stepsize τ . Since the best choice for τ is not known, it is necessary, and in practice reasonable, to introduce some extra computational overhead by using adaptive stepsize control. One may notice that the value obtained in the second last homotopy step has a large relative error and only the final approximation is good. This effect leads to a nonlinear convergence rate and results in larger eigenvalue errors for t<1 and accurate values only for t=1.

Algorithm 2 uses an adaptive homotopy stepsize control. As initial stepsize $\tau=1$ is chosen. Tables 3 and 4 show that the first homotopy step is rejected and a smaller stepsize τ is taken. In this example Algorithm 2 chooses fewer homotopy steps than the other two algorithms. Due to the fixed control of the discretization error by ε , the number of degrees of freedom (DOFs) is already high for the simple symmetric

problem. This means that for t < 1 the error with respect to the DOFs is much larger than for the other algorithms. On the other hand, for the last step t = 1 the result is very accurate.

To overcome the drawback of a fixed stepsize in Algorithm 1 and a fixed discretization error control in Algorithm 2, both techniques are combined in Algorithm 3. In Tables 5 and 6 we observe that the homotopy stepsize is decreased very much towards the end of the homotopy process. This effect is due to the fact, that the algorithm increases the number of DOF strongly only for t close to 1. This observation can be interpreted as that the algorithm computes a sufficiently accurate initial approximation to an eigenvector for t=1. Note that most of the computational costs arise for t close to 1 during the last three homotopy steps. Since Algorithm 3 is a combination of the other two algorithms the error for approximations with homotopy steps t<1 is much smaller than for Algorithm 2 but similar to that of Algorithm 1. In contrast to Algorithm 1 the homotopy stepsize is adapted, fewer homotopy steps are needed and the steps are more concentrated towards t=1.

For more complicated problems, going beyond this simple model example, it is expected that the adaptive stepsize control will lead to faster computation than the method with a fixed stepsize. The homotopy procedure in Algorithm 1 only introduces little computational overhead, with the possible drawback of a small (unknown) fixed stepsize while Algorithm 2 does adapt the stepsize automatically, but for the cost of larger computational overhead. In fact, Table 4 shows that the overhead is less than 1/2 of the overall CPU time, which is worthwhile. On the other hand Algorithm 3 needs even more computational time but combines the two advantages of Algorithm 1 and 2. Obviously, Algorithm 2 and 3 need more time than Algorithm 1, since they reject some steps during their automatic stepsize control. Nevertheless, this moderate increase of the computational cost seems to be reasonable for more difficult situations, where no convergence to the desired eigenvalues can be guaranteed without path following techniques.

The final approximate primal and dual eigenfunctions for Algorithm 3, together with the corresponding meshes, are depicted in Figure 3. The final meshes for the other algorithms look quite similar. Notice that, due to the adaptive refinement procedure for triangles, the symmetry of the mesh cannot strictly be preserved. In this example, primal and dual solutions of the problem have almost independent supports living on the opposite boundaries of the domain due to the strong convection in x direction. Therefore, all final meshes look quite "symmetric". Note that the meshes are more refined towards the strong boundary layers of both the primal and the dual solution. This observation shows that, in general, it is necessary to adapt the mesh for both the primal and dual eigenfunctions.

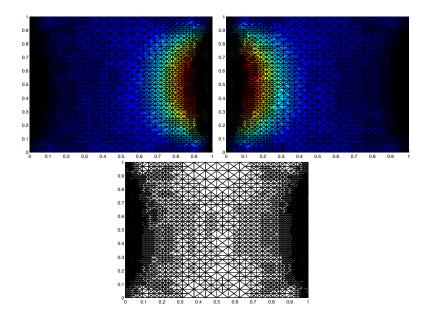


FIGURE 3. Primal (top left) and dual (top right) eigenfunction approximations for the final mesh (bottom) with 6663 nodes for Algorithm 3 applied to Example 1 with $\varepsilon=10$.

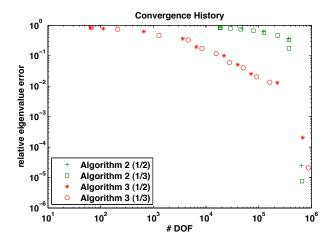


FIGURE 4. Comparison of the convergence history of Algorithms 2, and 3 with respect to #DOF for Example 1 and Example 2.

Example 2. As in the first example, let Ω be the (convex) unit square $\Omega = (0,1) \times (0,1)$. We choose the parameters the same as in Example 1, except that the homotopy stepsize update parameter q has been set to 1/3 instead of 1/2. Here we demonstrate how a different choice of q influences the homotopy process for algorithms 2 and 3. Figures 4 and 5 compare the results obtained for Examples 1 and 2. Comparing the results with those of Example 1 shows that the choice q = 1/3

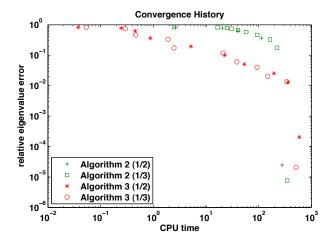


FIGURE 5. Comparison of the convergence history of Algorithms 2, and 3 with respect to CPU time for Example 1 and Example 2.

leads to similar relative eigenvalue errors for t < 1 but smaller relative eigenvalue error for the final homotopy step t = 1. For Algorithm 2, the choice of q = 1/3 leads to 10 homotopy steps compared to 5 steps in Example 1. Although this is an increase by a factor of two, the overall computational costs increase only slightly. This can be explained by the fact that in each homotopy step there are fewer refinements and overall fewer rejections of homotopy steps than in Example 1. For Algorithm 3 the choice of q = 1/3 leads to one additional homotopy step and the computational costs moderately decrease.

Example 3. For this example let Ω be the (non-convex) L-shaped domain $\Omega = (-1,1) \times (-1,1) \setminus ([0,1] \times [-1,0])$. We choose the convection parameter $\beta = (10,0)^T$, the starting point of the homotopy $t_0 = 0$, the marking parameter $\theta = 0.3$, the balancing parameter of the discretization and approximation error estimators $\omega = 0.1$, the stepsize update parameter q = 1/2, the number of refinement steps $\gamma = 2$, the overall accuracy $\varepsilon = 10^{-1}$, the initial tolerance for the iterative solver $\rho = 1$ and the balancing parameter of the homotopy and discretization error estimators $\delta = 0.1$. A reference value for the eigenvalue with smallest real part is given by

$$\lambda \approx 34.6397.$$

Again for Algorithm 1 a fixed stepsize $\tau = 0.1$ is chosen. The results look similar to those of the Examples 1 and 2. The eigenvalue errors for the homotopy steps t < 1 are rather large and only the values for t = 1 are accurate. Also most of the CPU time is used on the last level.

Algorithm 2 starts with a stepsize $\tau=1$ which is reduced by the adaptive procedure to $\tau=0.25$ and afterwards not changed any more. Therefore, Algorithm 2 needs in total only 5 homotopy steps and not

11 as Algorithm 1. Since the discretization error estimator at each homotopy step is forced to be smaller than the fixed tolerance ε , the number of degrees of freedom is large already for the first homotopy step. Here, in contrast to the previous examples, the approximation for the last step t=1 is less accurate than for the other two algorithms.

The results for Algorithm 3 show the nature of both other algorithms. The stepsize is chosen adaptively without loss of accuracy compared to the eigenvalue error of Algorithm 1. Moreover, it needs only one more homotopy step than Algorithm 2 and the meshes for the step t < 1 are much coarser than those of Algorithm 2. Again most of the time is spent to compute the final approximation on the last and second last level. It is also interesting to see that the second last approximation of the eigenvalue obtained in Algorithm 3 is much better than the corresponding one for Algorithm 2, despite using four times fewer DOFs.

It is remarkable that for this more complicated example the fastest algorithm, with respect to computational time, is Algorithm 3, see Figure 6. Therefore, this experiment strongly underlines the advantages of adaptivity in all three directions, namely the homotopy, the discretization and the approximation.

Figure 7 shows adaptively refined meshes for Algorithm 3 in Example 3. Note that due to the re-entrant corner the meshes show stronger refinement towards the origin. Since the solution for the selfadjoint problem is known to have a strong singularity at the origin, it is not clear whether this extra refinement results from the homotopy process or from the refinement on the last homotopy step t=1. Indeed, looking at the approximated final primal and dual solutions does not suggest extra refinement, since they have function values close to zero at the origin, but this may be misleading. The fact that the convection acts only along the x axis is clearly visible in the shape of the discrete primal and dual solutions. Note that the primal and dual solution are not mirror images as in the previous examples, but again show strong boundary layers on opposite boundary edges.

ACKNOWLEDGMENTS

We are grateful to U. L. Hetmaniuk and R. B. Lehoucq for fruitful discussions and their helpful remarks about Arpack which improved our work. We would like to thank the two anonymous referees for their valuable comments and suggestions.

References

- [1] M. Ainsworth and J.T. Oden. A Posteriori Error Estimation in Finite Element Analysis. John Wiley & Sons, Inc., 2000.
- [2] A. C. Aitken. On Bernoulli's numerical solution of algebraic equations. *Proceedings Royal Soc. Edinburgh*, 46:289–305, 1926.

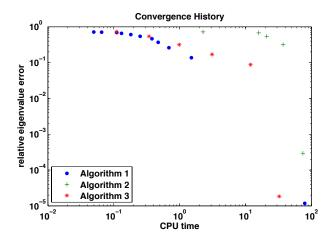


FIGURE 6. Convergence history of Algorithms 1, 2, and 3 with respect to CPU time for Example 3.

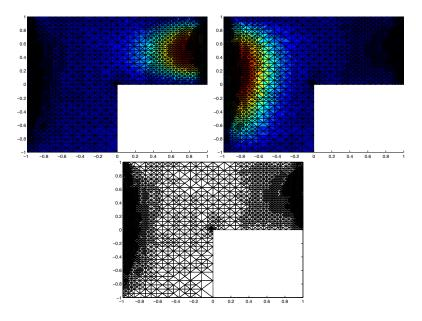


FIGURE 7. Primal (top left) and dual (top right) eigenfunction approximations for the final mesh (bottom) with 3745 nodes for Algorithm 3 for Example 3 with $\varepsilon = 3$.

- [3] A. Alonso, A. Dello Russo, C. Padra, and R. Rodríguez. A posteriori error estimates and a local refinement strategy for a finite element method to solve structural-acoustic vibration problems. *Adv. Comput. Math.*, 15(1-4):25–59 (2002), 2001.
- [4] M. E. Argentati, A. V. Knyazev, C. C. Paige, and I. Panayotov. Bounds on changes in Ritz values for a perturbed invariant subspace of a Hermitian matrix. *SIAM J. Matrix Anal. Appl.*, 30(2):548–559, 2008.
- [5] I. Babuška and J. E. Osborn. Finite element-Galerkin approximation of the eigenvalues and eigenvectors of selfadjoint problems. *Math. Comp.*, 52(186):275–297, 1989.

- [6] I. Babuška and J.E. Osborn. Eigenvalue Problems, volume 2. Handbook of Numerical Analysis, 1991.
- [7] Z. Bai, J. Demmel, J. Dongarra, A. Ruhe, and H. van der Vorst. Templates for the Solution of Algebraic Eigenvalue Problem. A Practical Guide. SIAM, Philadelphia, 2000.
- [8] W. Bangerth and R. Rannacher. Adaptive Finite Element Methods for Differential Equations. Birkhäuser, Basel, 2003.
- [9] D. Boffi, P. Fernandes, L. Gastaldi, and I. Perugia. Computational models of electromagnetic resonators: analysis of edge element approximation. SIAM J. Numer. Anal., 36(4):1264–1290, 1999.
- [10] M. Braack and A. Ern. A posteriori control of modeling errors and discretization errors. *Multiscale Model. Simul.*, 1(2):221–238, 2003.
- [11] S.C. Brenner and L.R. Scott. The mathematical theory of finite element methods. Texts in Applied Mathematics. Springer-Verlag, second edition, 2002.
- [12] C. Carstensen and J. Gedicke. An oscillation-free adaptive FEM for symmetric eigenvalue problems. Preprint 489, DFG Research Center MATHEON, Straße des 17. Juni 136, D-10623 Berlin, 2008.
- [13] F. Chatelin. Spectral Approximation of Linear Operators. Academic Press, New York, 1983.
- [14] W. Dörfler. A convergent adaptive algorithm for Poisson's equation. SIAM J. Numer. Anal., 33:1106–1124, 1996.
- [15] R. G. Durán, C. Padra, and R. Rodriguez. A posteriori error estimates for the finite element approximation of eigenvalue problems. *Math. Models Methods Appl. Sci.*, 13:1219–1229, 2003.
- [16] L.C. Evans. Partial differential equations. American Mathematical Society, 2000.
- [17] E.M. Garau, P. Morin, and C. Zuppa. Convergence of adaptive finite element methods for eigenvalue problems. *Math. Models Methods Appl. Sci.*, 19(5):721–747, 2009.
- [18] J. Gedicke and C. Carstensen. A posteriori error estimators for non-symmetric eigenvalue problems. Preprint 659, DFG Research Center MATHEON, Str. des 17.Juni 136, D-10623 Berlin, 2009.
- [19] S. Giani and I. G. Graham. A convergent adaptive method for elliptic eigenvalue problems. SIAM J. Numer. Anal., 47(2):1067–1091, 2009.
- [20] G.H. Golub and C.F. Van Loan. *Matrix Computations*. The Johns Hopkins University Press, third edition, 1996.
- [21] L. Grubišić and J.S. Ovall. On estimators for eigenvalue/eigenvector approximations. *Math. Comp.*, 78(266):739–770, 2009.
- [22] E. Hairer, S. P. Nørsett, and G. Wanner. Solving Ordinary Differential Equations I: Nonstiff Problems. Springer, Berlin, Germany, 2nd edition, 1993.
- [23] D. Heiserer, H. Zimmer, M. Schäfer, C. Holzheuer, and R. Kondziella. Formoptimierung in der frühen Phase der Karosserieentwicklung. Vdi-Berichte 1846, Würzburg, 2004.
- [24] U. L. Hetmaniuk and R. B. Lehoucq. Uniform accuracy of eigenpairs from a shift-invert lanczos method. SIAM J. Matrix Anal. Appl., 28:927–948, 2006.
- [25] V. Heuveline and R. Rannacher. A posteriori error control for finite element approximations of elliptic eigenvalue problems. Adv. Comp. Math., 15:107–138, 2001.
- [26] T. Kato. Pertubation Theory for linear Operators. Springer, 1980.
- [27] A.V. Knyazev. New estimates for Ritz vectors. Math. Comp., 66(219):985–995, 1997.

- [28] A.V. Knyazev and M.E. Argentati. Rayleigh-Ritz majorization error bounds with applications to fem. SIAM. J. Matrix Anal. Appl., 31(3):1521–1537, 2010.
- [29] A.V. Knyazev and J. E. Osborn. New a priori FEM error estimates for eigenvalues. SIAM J. Numer. Anal., 43(6):2647–2667, 2006.
- [30] M.G. Larson. A posteriori and a priori error analysis for finite element approximations of self-adjoint elliptic eigenvalue problems. SIAM J. Numer. Anal., 38(2):608–625 (electronic), 2000.
- [31] S. Larsson and V. Thomée. Partial Differential Equations with Numerical Methods. Springer, Berlin, 2003.
- [32] R.B. Lehoucq, D.C. Sorensen, and C. Yang. ARPACK Users' Guide: Solution of Large-Scale Eigenvalue Problems with Implicitly Restarted Arnoldi Methods. SIAM, Philadelphia, PA. USA, 1998.
- [33] T.Y. Li and Z. Zeng. Homotopy-determinant algorithm for solving non-symmetric eigenvalue problems. *Math. Comp.*, 59:483–502, 1992.
- [34] T.Y. Li and Z. Zeng. The homotopy continuation algorithm for the real non-symmetric eigenproblem: Further development and implementation. SIAM J. Sci. Comp., 20:1627–1651, 1999.
- [35] T.Y. Li, Z. Zeng, and L. Cong. Solving eigenvalue problems of real nonsymmetric matrices with real homotopies. SIAM J. Numer. Anal., 29:229–248, 1992
- [36] S. H. Lui and G.H. Golub. Homotopy method for the numerical solution of the eigenvalue problem of slef-adjoint partial differential operators. *Numerical Algorithms*, 10:363–378, 1995.
- [37] S. H. Lui, H. B. Keller, and T. W. C. Kwok. Homotopy method for the large sparse real nonsymmetric eigenvalue problem. SIAM J. Matrix Anal. Appl., 18:312–333, 1997.
- [38] D. Mao, L. Shen, and A. Zhou. Adaptive finite element algorithms for eigenvalue problems based on local averaging type a posteriori error estimates. *Adv. Comp. Math.*, 25:135–160, 2006.
- [39] MATLAB, Version 7.10.0.499 (R2010a). The MathWorks, inc., 24 Prime Park Way, Natick, MA 01760-1500, USA, 2010.
- [40] V. Mehrmann and A. Miedlar. Adaptive computation of smallest eigenvalues of elliptic partial differential equations. *Numer. Linear Algebra Appl.*, page electronically DOI: 10.1002/nla.733, 2010.
- [41] K. Neymeyr. A posteriori error estimation for elliptic eigenproblems. *Numer. Linear Algebra Appl.*, 9(4):263–279, 2002.
- [42] B. N. Parlett. The symmetric eigenvalue problem. SIAM, Philadelphia, PA, 1998.
- [43] P.A. Raviart and J.M. Thomas. Introduction á l'Analyse Numérique des Equations aux Dérivées Partielles. Masson, Paris, 1983.
- [44] Y. Saad. Numerical methods for large eigenvalue problems. Manchester University Press, Manchester, UK, 1992.
- [45] S. Sauter. hp-finite elements for elliptic eigenvalue problems: error estimates which are explicit with respect to λ , h, and p. SIAM J. Numer. Anal., 48(1):95–108, 2010.
- [46] G. W. Stewart and J. G. Sun. Matrix perturbation theory. Academic Press Inc., Boston, MA, 1990.
- [47] G. Strang and G.J. Fix. An Analysis of the Finite Element Method. Prentice-Hall, Englewood Cliffs, 1973.
- [48] L. N. Trefethen and T. Betcke. Computed eigenmodes of planar regions. Contemp. Math., 412:297–314, 2006.

- [49] R. Verfürth. A Review of A Posteriori Error Estimation and Adaptive Mesh-Refinement Techniques. Wiley and Teubner, 1996.
- [50] J. Xu and A. Zhou. A two-grid discretization scheme for eigenvalue problems. Math. Comp., 70(233):17–25, 2001.
- (C. Carstensen) Humboldt-Universität zu Berlin, Unter den Linden 6, 10099 Berlin, Germany; Department of Computational Science and Engineering, Yonsei University, 120–749 Seoul, Korea. E-mail address: cc@mathematik.hu-berlin.de
- (J. Gedicke) HUMBOLDT-UNIVERSITÄT ZU BERLIN, UNTER DEN LINDEN 6, 10099 BERLIN, GERMANY. E-MAIL ADDRESS: gedicke@mathematik.hu-berlin.de
- (V. Mehrmann) Institut für Mathematik, MA 4-5, TU Berlin, Str. des 17. Juni 136, 10623 Berlin, Germany. E-mail address: mehrmann@math.tu-berlin.de
- (A. Miedlar) Institut für Mathematik, MA 4-5, TU Berlin, Str. des 17. Juni 136, 10623 Berlin, Germany. E-mail address: miedlar@math.tu-berlin.de